

## Southern Nevada Weekly Influenza Surveillance Snapshot CDC Week 11: Mar 10, 2024, to Mar 16, 2024

## Summary:

Influenza surveillance for Clark County, Nevada includes data collected from local acute care hospitals and other healthcare providers. In Clark County, as of 3/16/2024, for the 2023 - 2024 influenza season, 1,272 influenza-associated hospitalizations with 48% being persons 65 years of age or older were reported. In addition, 79 deaths associated with influenza, including one influenza-associated pediatric death were reported for the season. Seventy-eight percent (78%) of deaths were in persons 65 years of age or older. The percentage of emergency room (ER) and urgent care clinic visits for influenza-like illness [ILI (fever plus cough or sore throat)] held steady at 3.7% between week 10 and week 11. Influenza A has been the dominant type circulating. Three-point four percent of patient visits reported through the U.S. Outpatient Influenza-like Illness Surveillance Network (ILINet) were due to respiratory illness that included ILI. This percentage was above the national baseline of 2.9%. Among 55 states/jurisdictions, the respiratory illness activity level in the state of Nevada is minimal. The Southern Nevada Health District (SNHD) will continue to update the public on the progression of the influenza season and encourage influenza vaccination for all persons 6 months of age and older without contraindications.

Table 1: Influenza Report by Age Group, Clark County, NV (CDC Week 40, 2023 to Week 11, 2024)

Age Group	Deaths	Hospitalized
0-4	0	76
05-17	1	96
18-24	0	26
25-49	9	199
50-64	7	263
65+	62	612
Total Cases	79	1272

Table 2: Influenza Report by Virus Strain, Clark County, NV (CDC Week 40, 2023 to Week 11, 2024)

Influenza Type	Deaths	Hospitalized
A (2009 H1N1)	8	123
A (RIDT)	1	19
A (not sub-typed)	47	911
A (seasonal H3)	18	45
B (RIDT)	1	8
B (non-RIDT)	4	165
Influenza A/B	0	1
Total Cases	79	1272

Figure 1: Percent of Clark County Deaths Registered with Pneumonia and/or Influenza (P&I) by Week

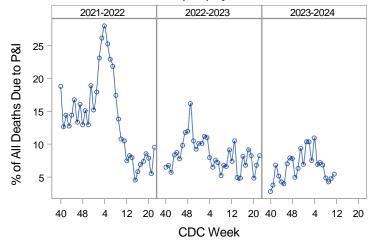


Figure 2: Distribution of Confirmed Cases\* by Virus Strain, Clark County, NV

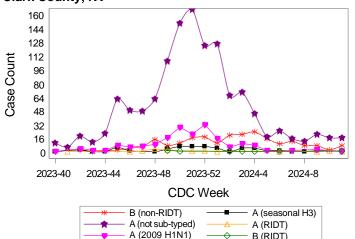


Figure 3: Weekly Proportion of Emergency Room and Urgent Care Clinic Visits for Influenza-Like Illness, Clark County, NV

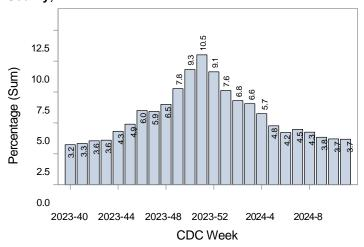


Figure 4: Age Distribution of Emergency Room and Urgent Care Clinic Visits for Influenza-Like Illness, Clark County, NV

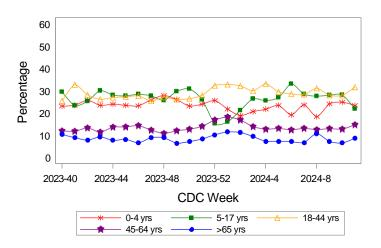


Figure 5: Seasonal Trends of Confirmed Cases\* of Influenza, Clark County, NV

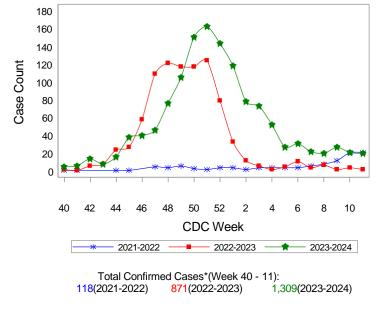


Figure 6: National Outpatient Respiratory Illness Activity Level- 2023-2024 Influenza Season CDC Week 11 ending Mar 16, 2024



\*Confirmed Cases= Laboratory confirmed by PCR, culture, immunofluorescent antibody staining (direct or indirect), IHC antigen staining, rapid influenza diagnostic tests (RIDTs) with hospitalizations for 24 hours or longer, or with deaths. This weekly report is only a reflection of the hospitalized cases and deaths reported for the current influenza season (Table 1 and Table 2). The number of total confirmed cases in Figure 5 includes number of hospitalizations, deaths with hospitalizations and deaths without hospitalizations.

Note: The total number of confirmed cases presented in this report is subject to changes due to possible delays in reporting and processing. For additional information regarding SNHD influenza surveillance, please visit us at <a href="http://southernnevadahealthdistrict.org/stats-reports/influenza-surveillance.php">http://southernnevadahealthdistrict.org/stats-reports/influenza-surveillance.php</a>.

Office of Informatics and Epidemiology (OIE) Benjamin Ashraf, PhD, MPH, Epidemiologist