

Southern Nevada Weekly Influenza Surveillance Snapshot CDC Week 4, Jan 21, 2024 to Jan 27, 2024

Summary:

Influenza surveillance for Clark County, Nevada includes data collected from local acute care hospitals and other healthcare providers. In Clark County, as of 1/27/2024, for the 2023 - 2024 influenza season, 827 influenza-associated hospitalizations with 49% being persons 65 years of age or older were reported. In addition, 55 deaths associated with influenza with 82% being persons 65 years of age or older were reported for the season. The percentage of emergency room (ER) and urgent care clinic visits for influenza-like illness [ILI (fever plus cough or sore throat)] decreased from 6.6% in week 3 to 5.7% in week 4. Influenza A has been the dominant type circulating. Four point three percent of patient visits reported through the U.S. Outpatient Influenza-like Illness Surveillance Network (ILINet) were due to respiratory illness that included ILI. This percentage was above the national baseline of 2.9%. Among 55 states/jurisdictions, the respiratory illness activity level in the state of Nevada is moderate. Southern Nevada Health District will continue to update the public on the progression of the influenza season and encourage influenza vaccination for all persons 6 months of age and older without contraindications.

Table 1: Influenza Report by Age Group, Clark County, NV (CDC Week 40, 2023 to Week 4, 2024)

Age Group	Deaths	Hospitalized
0-4	0	62
05-17	0	60
18-24	0	15
25-49	5	118
50-64	5	170
65+	45	402
Total Cases	55	827

Figure 1: Percent of Clark County Deaths Registered with Pneumonia and/or Influenza (P&I) by Week

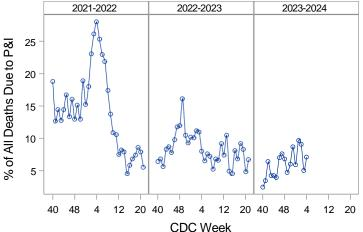


Table 2: Influenza Report by Virus Strain, Clark County, NV (CDC Week 40, 2023 to Week 4, 2024)

Influenza Type	Deaths	Hospitalized
A (2009 H1N1)	6	98
A (RIDT)	1	11
A (not sub-typed)	34	601
A (seasonal H3)	12	26
B (RIDT)	0	1
B (non-RIDT)	2	90
Total Cases	55	827

Figure 2: Distribution of Confirmed Cases* by Virus Strain, Clark County, NV

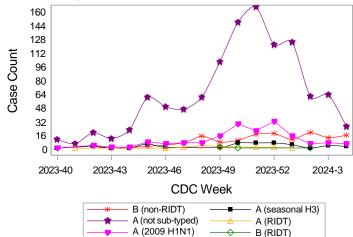


Figure 3: Weekly Proportion of Emergency Room and Urgent Care Clinic Visits for Influenza-Like Illness, Clark County, NV

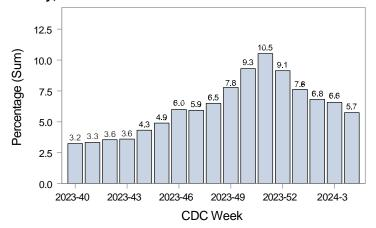


Figure 4: Age Distribution of Emergency Room and Urgent Care Clinic Visits for Influenza-Like Illness, Clark County, NV

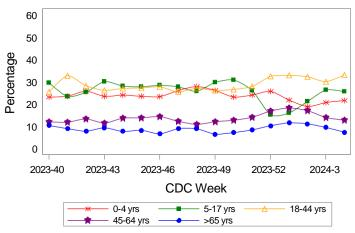


Figure 5: Seasonal Trends of Confirmed Cases of Influenza, Clark County, NV

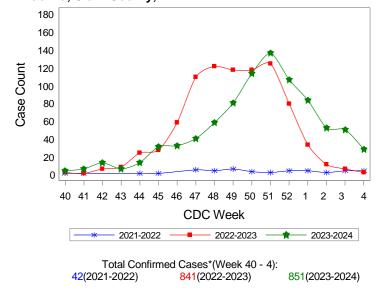


Figure 6: National Outpatient Respiratory Illness Activity Level- 2022-2023 Influenza Season CDC Week 4 ending Jan 27, 2024



*Confirmed Cases= Laboratory confirmed by PCR, culture, immnofluorescent antibody staining (direct or indirect), IHC antigen staining, rapid influenza diagnostic tests (RIDTs) with hospitalizations for 24 hours or longer, or with deaths. This weekly report is only a reflection of the hospitalized cases and deaths reported for the current influenza season (Table 1 and Table 2). The number of total confirmed cases in Figure 5 includes the number of hospitalizations, deaths with hospitalization and deaths without hospitalizations.

Note: The total number of confirmed cases presented in this report is subject to changes due to possible delays in reporting and processing. For additional information regarding SNHD influenza surveillance, please visit us at http://southernnevadahealthdistrict.org/stats-reports/influenza-surveillance.php.

Office of Informatics and Epidemiology (OIE) Benjamin Ashraf, PhD, MPH, Epidemiologist