

Southern Nevada Weekly Influenza Surveillance Snapshot CDC Week 52, December 25, 2022 to December 31, 2022

Summary:

Influenza surveillance for Clark County, Nevada includes data collected from local acute care hospitals and other healthcar providers. In Clark County, as of 12/31/2022, for the 2022 - 2023 influenza season, 494 influenza-associated hospitalizati and 20 deaths associated with influenza were reported. The percentage of emergency room (ER) and urgent care clinic visits for influenza-like illness [ILI (fever plus cough or sore throat)] decreased from 9.1% in week 51 to 7.3% in week 52. Approximately 39% area ER and urgent care clinic visits for ILI were made by children 0 - 17 years of age which was lower than week 51(45%). Influenza A has been the dominant type circulating. Nationwide, during week 52, seasonal influenza activity remains high but continues to decline in most areas. Five point four percent of patient visits reported through the U.S. Outpatient Influenza-like Illness Surveillance Network (ILINet) were due to respiratory illness that included ILI. This percentage was at the national baseline of 2.5%. Among 55 states/jurisdictions, the respiratory illness activity level in the state of Nevada ha changed from high to moderate. Southern Nevada Health District will continue to update the public on the progression of the influenza season and encourage influenza vaccination for all persons 6 months of age and older without contraindications.

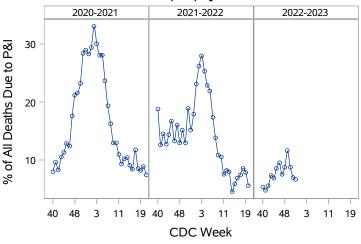
Table 1: Influenza Report by Age Group, Clark County, NV (CDC Week 40, 2022 to Week 52, 2022)

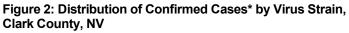
Age Group	Deaths	Hospitalized
0-4	0	40
05-17	0	47
18-24	1	13
25-49	1	63
50-64	8	93
65+	10	238
Total Cases	20	494

Table 2: Influenza Report by Virus Strain, Clark County, NV (CDC Week 40, 2022 to Week 52, 2022)

Influenza Type	Deaths	Hospitalized
(unknown type, RIDT)	0	1
A (2009 H1N1)	3	28
A (RIDT)	0	12
A (not sub-typed)	14	431
A (seasonal H3)	3	14
B (RIDT)	0	4
B (non-RIDT)	0	3
Influenza A/B	0	1
Total Cases	20	494

Figure 1: Percent of Clark County Deaths Registered with Pneumonia and/or Influenza (P&I) by Week





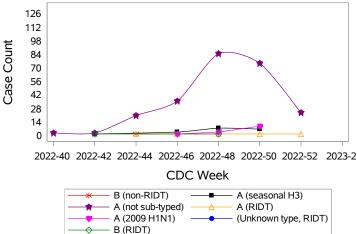


Figure 3: Weekly Proportion of Emergency Room and Urgent Care Clinic Visits for Influenza-Like Illness, Clark County, NV

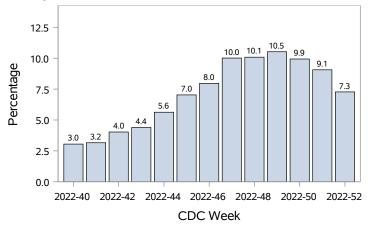
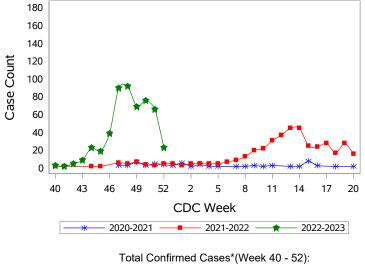


Figure 5: Seasonal Trends of Confirmed Cases of Influenza, Clark County, NV



19(2020-2021) **28**(2021-2022) **503**(2022-2023)

*Confirmed Cases= Laboratory confirmed by PCR, culture, immnofluorescent antibody staining (direct or indirect), IHC antigen staining, rapid influenza diagnostic tests (RIDTs) with hospitalizations for 24 hours or longer, or with deaths. This weekly report is only a reflection of the hospitalized cases and deaths reported for the current influenza season (Table 1 and Table 2). Number of total confirmed cases in Figure 5 includes number of hospitalization, deaths with hospitalization and deaths without hospitalization.

Note: The total number of confirmed cases presented in this report is subject to changes due to possible delays in reporting and processing. For additional information regarding SNHD influenza surveillance, please visit us at http://southernnevadahealthdistrict.org/stats-reports/influenza-surveillance.php.

Office of Epidemiology (OOE) Sfurti Rathi, MPH, Epidemiologist

Figure 4: Age Distribution of Emergency Room and Urgent Care Clinic Visits for Influenza-Like Illness, Clark County, NV

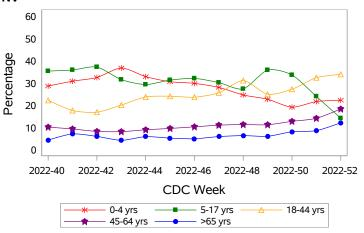


Figure 6: National Outpatient Respiratory Illness Activity Level- 2022-2023 Influenza Season CDC Week 52 ending December 31, 2022

