

## Southern Nevada Weekly Influenza Surveillance Snapshot CDC Week 5, Jan 28, 2018 to Feb 03, 2018

## Summary:

Influenza surveillance for Clark County, Nevada includes data collected from 14 local hospital emergency rooms and 65 healthcare providers. During week 5, the influenza activity increased in the United States and Nevada was one of 43 states experienced high influenza-like illness (ILI) activity. In Clark County, as of 2/3/2018, the total number of confirmed cases of influenza during the season was 959, the proportion of emergency room (ER) visits for Influenza-like Illness (ILI) increased from 5.1% in week 4 to 5.8% in week 5. Approximately 55% of area ER visits for ILI were children under 18 years of age. Influenza A was the dominant type circulating. However, the proportion of influenza B has been increasing. Twenty-Two influenza-associated deaths including 3 deaths of children under age 18 occurred this season in Clark County. Southern Nevada Health District will continue to update the public on the progression of the season and encourage influenza vaccination for all persons 6 months of age and older.

Table 1: Influenza Report by Age Group, Clark County, NV (CDC Week 40, 2017 to Week 5, 2018)

Age Group	Deaths	Hospitalized	Confirmed Cases*
0-4	1	31	44
05-17	2	23	52
18-24	1	24	29
25-49	1	85	136
50-64	4	136	188
65+	13	436	510
Total	22	735	959

Table 2: Influenza Report by Virus Strain, Clark County, NV (CDC Week 40, 2017 to Week 5, 2018)

Influenza Type	Hospitalized	Deaths	Confirmed Cases*
A (2009 H1N1)	0	0	1
A (RIDT)	548	13	549
A (not sub-typed)	118	2	289
A (seasonal H3)	17	3	30
B (RIDT)	42	1	42
B (non-RIDT)	10	3	48
Total Confirmed Cases	735	22	959

Figure 1: Weekly Count of Reported Positive Influenza Tests by Test Type\*\*, Clark County, NV

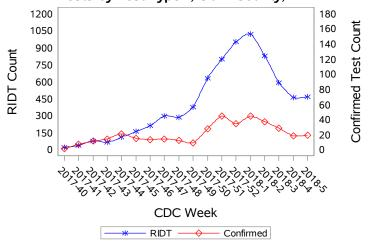


Figure 2: Distribution of Confirmed cases\* by Virus Strain, Clark County, NV

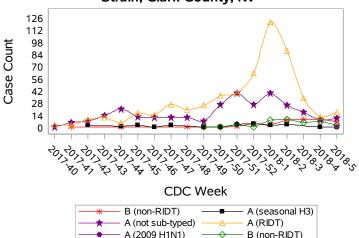


Figure 3: Weekly Percentage of Emergency Room Visits for Influenza-Like Illness, Clark County, NV

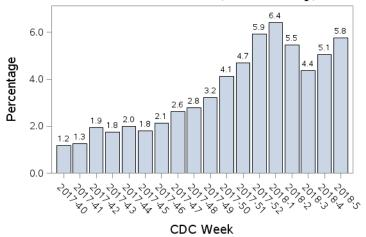


Figure 4: Age Distribution of Emergency Room Visits for Influenza-Like Illness, Clark County, NV

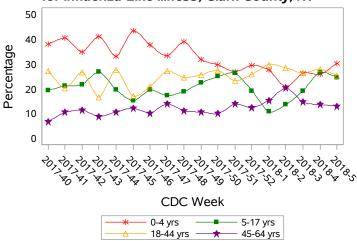


Figure 5: Seasonal Trends of Confirmed Cases of Influenza, Clark County, NV

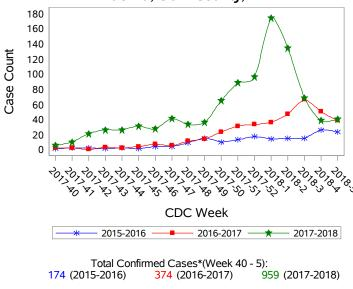


Figure 6: National ILI Activity Level- 2017-2018 Influenza Season CDC Week 5 ending Feb 03, 2018



\*Confirmed Cases= Laboratory confirmed by PCR, culture, immnofluorescent DFA antigen staining, IHC staining, rapid influenza diagnostic tests (RIDTs) with hospitalizations for 24 hours or longer, or RIDTs with death.

\*\*Test Type-RIDT: Rapid Influenza Diagnostic Test.

Test Type- Confirmed: PCR, Culture, Immunofluorescent DFA Staining.

Note: The total number of confirmed cases presented in this report is subject to changes due to possible delays in reporting and processing. For additional information regarding SNHD influenza surveillance, please visit us at <a href="http://southernnevadahealthdistrict.org/stats-reports/influenza-surveillance.php">http://southernnevadahealthdistrict.org/stats-reports/influenza-surveillance.php</a>.